## **DIP Switch Series**

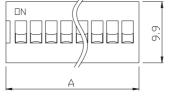
## KLS7-DS-Side Type Dip Switch Series

## SPECIFICATIONS

Mechanical life: 2000 operations per switch Operation Force : ≤ 9.8N max. Stroke:2.0mm Operation Temp:-20€C~+70€C Electrical life: 2000 operations per switch-24 VDC, 25mA Contact Resistance: 50m max. at initial Non-Switching Rating: 100mA, 50VDC Switching Rating: 25mA, 24VDC Circuit: Single pole single throw

Soldering and Cleaning Processes Keep all switch contacts in their "OFF" position for all operations

Model No.	No. Pos.	A
DS-01	1	4.10
DS-02	2	6.64
DS-03	3	9.18
DS-04	4	11.72
DS-05	5	14.26
DS-06	6	16.80
DS-07	7	19.34
DS-08	8	21.88
DS-09	9	24.42
DS-10	10	26.96
DS-12	12	32.04



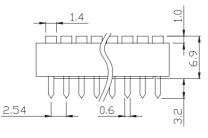
ON

2

4 5 6

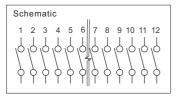
DSR Type

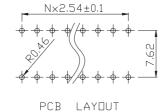




DS Type







ORDER INFORMATION

KLS7-DS - XX - R - 0 0 Part Number \_\_\_\_\_\_ Part Number \_\_\_\_\_\_ Part Number Of Pos:: 01~12 Pos.



Packaging: 0=Tube 1=Tape 0:Non-sealed 1:With sealed Color: R=Red B=Blue